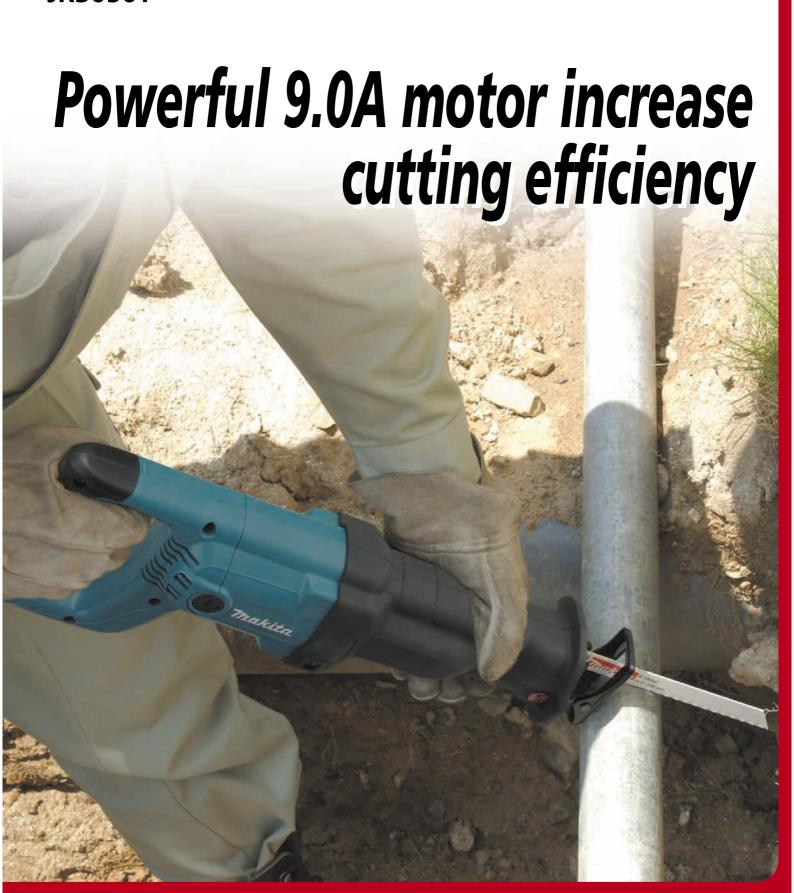




Recipro Saw JR3050T

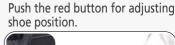


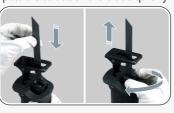


Performance Data Comparison of cutting speed Test conditions: Cut a piece of 2"x10" spruce timber and a 1" carbon steel pipe for plumbing with each supplied saw blade (for wood or for metal), and measured the time required. 2"x10" spruce timber 1" carbon steel pipe for plumbing Fast ⇒ Slow = 135 Makita JR3050T 230 *100* **Competitor "M"** *100* 120 150 Competitor "D" Competitor "P" 130 200 For Wood: Used Makita Blade No.23.

Tool-less Blade Change Tool-less shoe Adjustment

Push-in Lock System has made it possible to attach the blade quickly.







Dustproof and Dripproof Design

- 1. Front side of the slider is protected against saw-dust by;
 - 1) Air from the fan that sweeps saw-dust
 - 2) X ring and Felt that seal out saw-dust from the gear room
- 2. Gear room is also protected against water drops by a rubber seal ring.

Soft Grip







PECIFICATIONS

Competitor "M" is indexed at 100.

• The test results may differ under some conditions.

Continuous rating Input

Capacity in pipe: 90 mm (3-1/2")

For Metal: Used the standard Blade of each Blade. • The numbers in the charts above are relative values when the capacity of

in wood: 90 mm (3-1/2")

28 mm (1-1/8") Length of stroke

0-2.800 Strokes per min.

Overall length 452 mm (17-3/4") Net weight 3.2 kg (7.1 lbs) Power supply cord 2.5 m (8.2 ft.)

Specifications may differ from country to country.

TANDARD EQUIPMENT

Recipro Saw Blade Set (No.21, 22, 23: 1 each)

Items of standard equipment may differ from country to country.



Please see. General Catalogue.